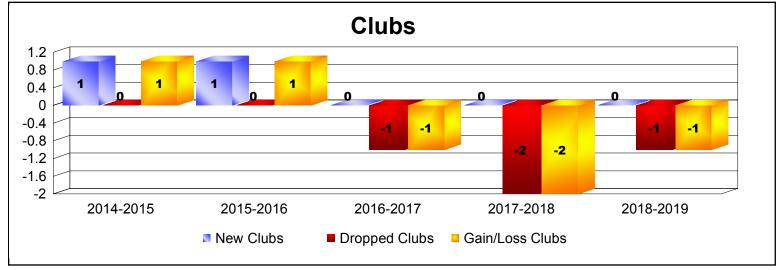
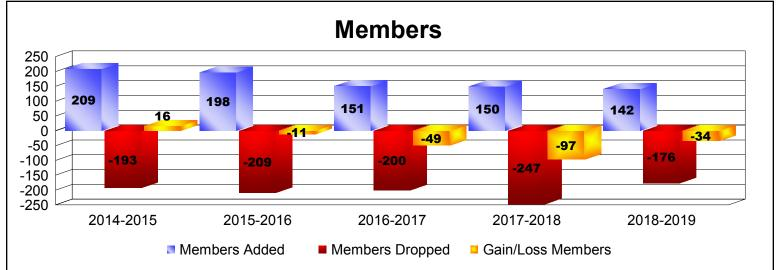
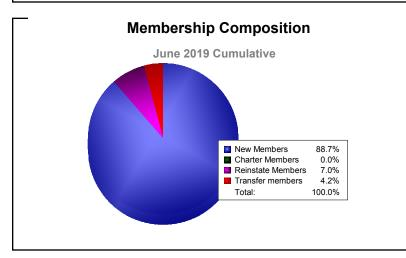
District 25 F

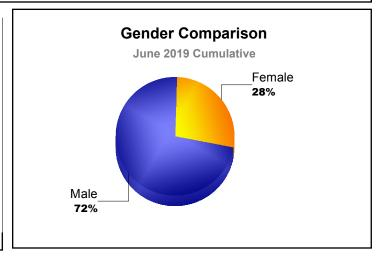
As of June 2019 Cumulative

Year	New Clubs	Dropped Clubs	Gain/ Loss Clubs	New Members	Charter Members	Reinstate Members	Transfer Members	Total Member Added	Total Members Dropped	Gain/ Loss Members
2014-2015	1	0	1	167	23	12	7	209	-193	16
2015-2016	1	0	1	157	28	7	6	198	-209	-11
2016-2017	0	-1	-1	143	1	4	3	151	-200	-49
2017-2018	0	-2	-2	127	0	13	10	150	-247	-97
2018-2019	0	-1	-1	126	0	10	6	142	-176	-34
Average	0	-1	0	144	10	9	6	170	-205	-35









MBR0065 Page 1 of 1 10/3/2019 3:07:10PM